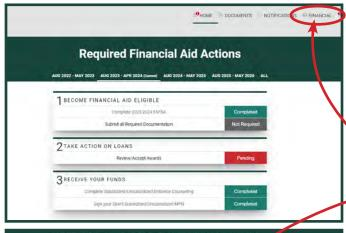
## ACCEPTING LOANS IN YOUR STUDENT PORTAL



- Your financial aid summary for Academic Year Aug 28, 2023 Aur 26, 2024
  2. How much foes my education
  7.
  of Attendance \$134,491.00
  Award Name
  \$17,680.00
  Award Name
  \$15,680.00
  Award Name
  \$16,680.00
  Award S18,991.00
  \$15,00.00
  \$15,00.00
  Amount yeu'll receive Update/Edit
  Award \$15,00.00
  \$15,00.00
  \$15,00.00
  Amount yeu'll receive Update/Edit
  Award \$15,00.00
  \$15,00.00
  \$15,00.00
  Acceptance
  Acceptance
- Accept Your Funds

  Step 1 Select Term(s)

  Interval action on Loans

  Step 1 Select Term(s)

  Interval action on Loans

  Step 1 Select Term(s)

  Interval action on Loans

  Step 1 Select Term(s)

  Interval action and the university. The following awake apply to your sense to education at the university. The following awake apply to your sense to education at the university. The following awake apply to your sense for the sense funds by Feb 11, 2025.

  Il Semester 2023 Awards

  Interval actions

  Accepted

  SU Michigan Resident Scholarship

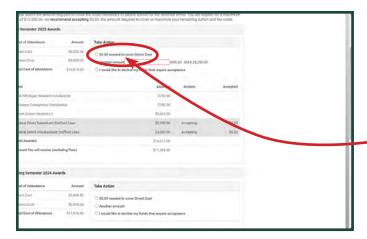
  Strate Subdent Scholarship

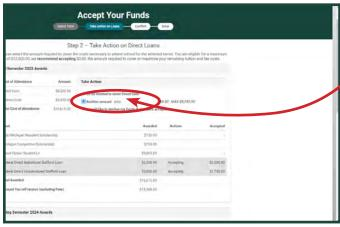
  Strate Subdent Scholarship

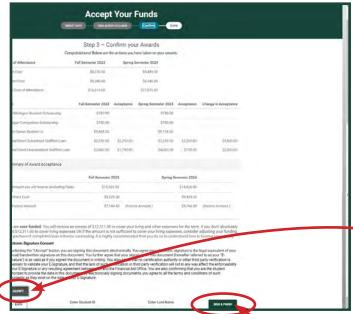
  Strate Subdent Subdent Ln

  Subdent Subdent Subdent Strate Strate Subdent Subdent

- Log in to your student portal: <u>student.msu.edu</u> and click the **Financial** Aid tile.
- Click the FINANCIAL tab.
- The next screen shows all the awards in your financial aid package. To accept or adjust your loan awards, click ADJUST MY FUNDING.
- On the next screen, you will see awards broken down by semester. Click the box next to Select Term to Take Action for each semester you wish to accept or adjust loan amounts.
- Click TAKE ACTION ON LOANS button.









- On the next page, choose one of the three buttons.
   Some important things to keep in mind:
  - The "\$ needed" listed in the first button is only the amount remaining to cover Direct Costs (Tuition and Fees), and does not include the cost of Food and Housing.
  - "Another Amount" is the option most students will choose.

NOTE: You are entering the TOTAL AMOUNT of your unsubsidized loans, NOT an incremental amount.

For example, if you have already accepted \$2,000 in loans for fall and wish to accept an additional \$2,000 you would enter \$4,000.

- Enter requested loan totals in whole dollar amounts only (no cents).
- On the following confirmation page:
  - Click I ACCEPT
  - Enter your Student ID# and your name
  - Olick SIGN & FINISH